Occupational Health and Safety in Waste Management and Remediation Services in Ontario

Presented by Reza Chenari System Priorities Unit, Prevention Division, Ministry of Labour, Training and Skills Development November 23rd, 2021



November 2021

Disclaimer

This presentation has been prepared to assist workplace parties in understanding the overall OHS indicators and improvement opportunities in the sector. This presentation does not constitute legal advice. To determine your rights and duties under OHSA, please contact your legal counsel or refer to the legislation.



Key Statistics: 2018-2021

Based on reported injuries to the MLTSD from 2018 to 2021 and WSIB data, some of the key OHS indicators in the "Waste Management and Remediation Services" sector are:

- 10 fatalities occurred in this sector;
- [.] 97 critical injuries reported to the ministry;
- In 2020, based on the WSIB data, 275 injuries happened in this sector.



Fatalities in the Waste Management Sector: 2018-2021

10 fatalities from 2018 to 2021 happened in the waste management sector

Top Occupations



Truck drivers and **Labourer material handling** experienced the highest number of fatalities in this sector.

Cause of Fatalities



Crushed by and **Motor Vehicle Accident** were the highest causes of fatalities in the waste management sector.

Source: MLTSD Power BI Dashboard - OHS Dashboard, traumatic fatalities from 2018 to 2021



Critical Injuries in the Waste Management Sector: 2018-2021

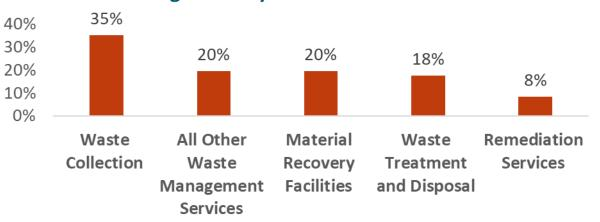
97 critical injuries from 2018 to 2021 happened in the waste management sector

Based on the reported critical injuries:

- In this period, every year on average 24 critical injuries occurred in the sector.
- The highest number of critical injuries was in the waste collection sub-sector.
- 62% of critical injuries happened in small businesses with fewer than 50 employees.



Percentage of Critical Injuries in Waste Management by Sub-sector: 2018-2021



Source: MLTSD Power BI Dashboard - OHS Dashboard, ICE database, critical injuries from 2018 to 2021.



Allowed Lost Time Injuries in the Waste Management Sector in 2020



Based on WSIB data in 2020, 275 lost-time injuries happened in the waste management sector



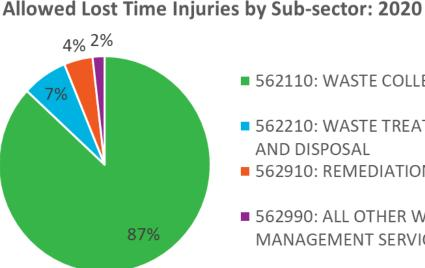
Top Sub-sectors

- 87% of injuries were in waste collection subsector
- 7% of injuries occurred in the waste ٠ treatment and disposal sector

- **Top Causes of Injury**
- Struck by object(20%)
- Overexertion (19%)
- Bodily reaction (18%)
- Fall on same level (10%)
- Fall to lower level (6%)

Source: WSIB data, allowed lost time injuries in 2020.

Note: For ALTIs, the most recent available data that is 2020 data has provided.



562110: WASTE COLLECTION

- 562210: WASTE TREATMENT AND DISPOSAL
- 562910: REMEDIATION SERVICES
- 562990: ALL OTHER WASTE MANAGEMENT SERVICES

Top Occupations

- Truck drivers (48%)
- Public works maintenance equipment operators (10%)
- Material handlers (9%)



6 November 22, 2021

What areas are in need of focused improvement?



Based on OHS Data

- Top areas: Focus on the areas with the greatest needs (based on highest number or risk of fatalities and injuries)
 - Top subsectors (i.e. Waste Collection, Waste Treatment and Disposal) Top Causes (i.e. based ALTIs: Struck by Object, Overexertion; based on fatalities: Crushed by and Motor Vehicle Accident)
 - Top Occupation (i.e. Truck Driver, Material Handler)
- Small businesses: Support small businesses to explore and mitigate their workplace hazards and risks
 - From 2018-2021, 62% of critical injuries happened in small businesses with fewer than 50 employees.

Source: MLTSD Power BI Dashboard - OHS Dashboard, ICE database, critical injuries from 2018 to 2021.



What areas are in need of focused improvement? <u>Based on Inspection Reports</u>

Waste transfer stations:

Based on the ministry inspections and the enforcement reports in the sector:

- There is a need to focus on reducing incidents resulting from the interaction of pedestrians and vehicles. Limiting pedestrian access to areas where vehicles are in operation would be an example of a control measure. Barriers could divide pedestrian and vehicular areas.
- Look at lighting and the contrast between worker's PPE and their background to ensure a driver easily can see workers.

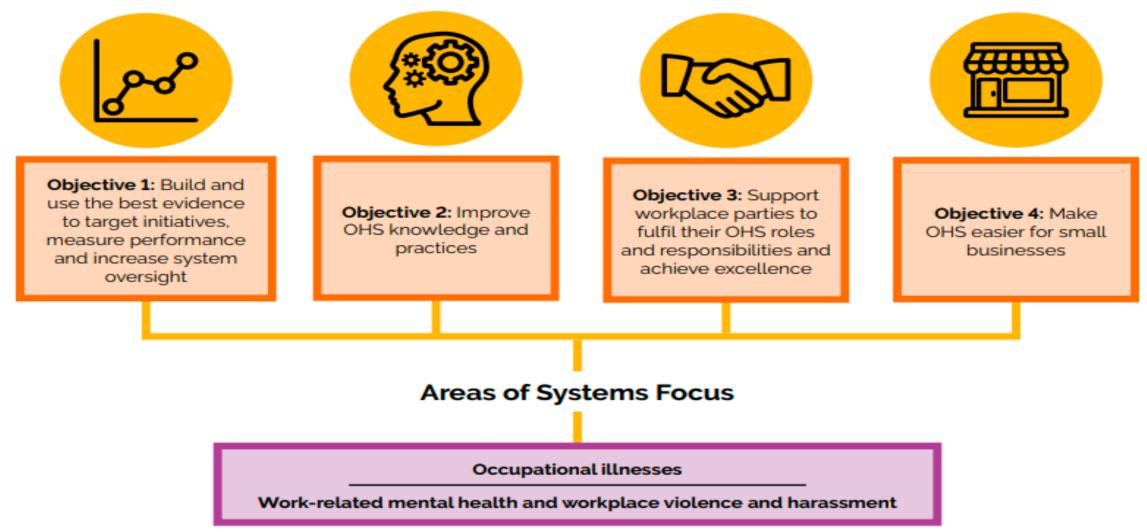


Potential Systematic Approaches to mitigate risks and hazards

- RA and RCA: Apply risk assessment and root cause analysis in the sector and workplaces to explore and target the main risk factors and causes
- OHS Management Systems: Implement the occupational health and safety management system in the workplaces
- Near misses' data: Collect and analyze near misses' data in the sector









Potential ways the sector can use the gathered information to better inform the industry



The technical associations can work with the industry to create **interactive media** to enhance communication with the sector and hear workplace's voices.



The technical associations can **inform** the industry about:

- Areas with the greatest needs;
- Top hazards and risks;
- Results of the risk assessment and root cause analysis;
- Best practices and controlled methods.



The technical associations can work with the industry to **mobilize knowledge** in collaboration with workplaces about:

- Workplace's accidents and near misses' data;
- Best practices and new controlled methods.



The technical associations and training providers can apply the OHS information for developing **tailored trainings** and OHS initiatives in the sector.



Tips from the Ministry/Resources/Best practices



 In 2019 the Ministry, in collaboration with stakeholders, updated the Mobile Compacting Equipment Safety Guideline.

https://www.ontario.ca/page/mobile-compacting-equipment-safety-guideline

You can learn about visibility hazards which may lead to workers being struck by vehicles at:

https://www.ontario.ca/page/ergonomics-workplace#section-2

 You can learn about transportation equipment and vehicle traffic (collisions or being struck by a vehicle) at:

https://www.ontario.ca/page/hazards-industrial-sector#section-24



Contact Information:



If you have any question about enforcement and OHS aspects in the sector, please contact:

Martin, Juanita (MLTSD)

Fair, Safe & Healthy Workplaces

Juanita.Martin@ontario.ca

If you have any question about the provided data and information, please contact: **Reza Chenari (MLTSD) Prevention Division**

reza.chenari@ontario.ca

Questions about health and safety? Contact the MLTSD at: **1-877-202-0008**

