

# International Safety Data on the Solid Waste Industry

#### Jesse Maxwell

Advocacy & Safety Senior Manager

**SWANA** 

jmaxwell@swana.org



# **SWANA** Data

Worker & 3<sup>rd</sup> Party Fatalities

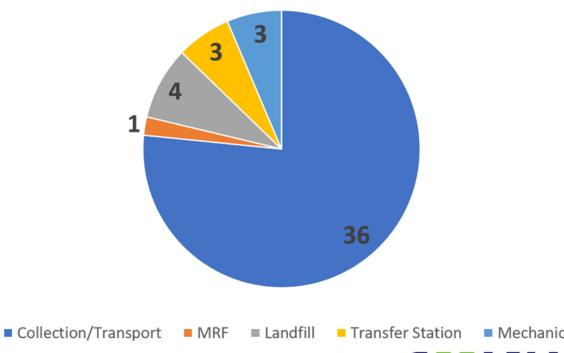


## **2020 SWANA Fatality Report**

#### **52 MSW Workers Died in 2020**

- 70% occurred during collection
- Most common events were:
  - single vehicle accidents
  - struck by waste vehicle
- 53 workers died in 2019

#### 2020 Worker Fatalities by Worksite







## **2020 SWANA Fatality Report**

#### **Durham, ON | April 8, 2020**

Worker, Driver
Single vehicle crash with rollover

#### Mapleton Township, ON | September 8, 2020

Worker, Driver, Male, 47
Single vehicle crash with rollover

#### Stoney Creek, ON | October 26, 2020

Worker, Mechanic, Male
Struck by rails on rolloff truck



## 2021 Worker Fatalities (11/19/21)

## **22 Worker Fatalities**

- 11 Drivers
- 6 Helpers
- 4 Landfill
- •1 MRF





## 2021 Worker Fatality Causes (11/19/21)

## **Drivers/Helpers**

- 4 Struck by other vehicle
- 3 Struck by waste vehicle
- 3 Collision with other vehicle
- 2 Single vehicle crash
- 2 Workplace Violence
- Struck by container
- Fell off riding step
- Medical event

#### Landfill

- 2 Struck by waste vehicle
- Roll-over
- Medical event

#### **MRF**

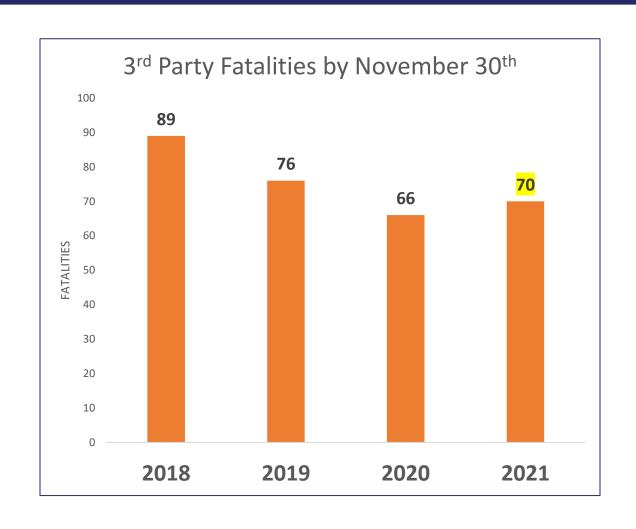
Electrocution



# 2021 3<sup>rd</sup> Party Fatalities (11/19/21)

# **70** 3<sup>rd</sup> Party Fatalities

- 41 Drivers/Passengers
- 17 Pedestrians
- 6 Motorcyclists
- 4 Other vehicle
- 1 Bicyclist
- 1 Landfill customer





### 2021 Canada Fatalities (11/19/21)

#### Kitchener, ON | February 18, 2021

Pedestrian, Female, 77
Struck by garbage truck turning left

#### Montreal, QC | April 8, 2021

Pedestrian, Female, 26
Struck by garbage truck backing.

#### Montreal, QC | May 17, 2021

Pedestrian, Female, 74
Struck by garbage truck turning right.

#### Victoria, BC | June 1, 2021

Pedestrian, Male, 34

Victim pushed into traffic where struck by garbage truck

#### Surrey, BC | August 6, 2021

Pedestrian

Struck by garbage truck backing.

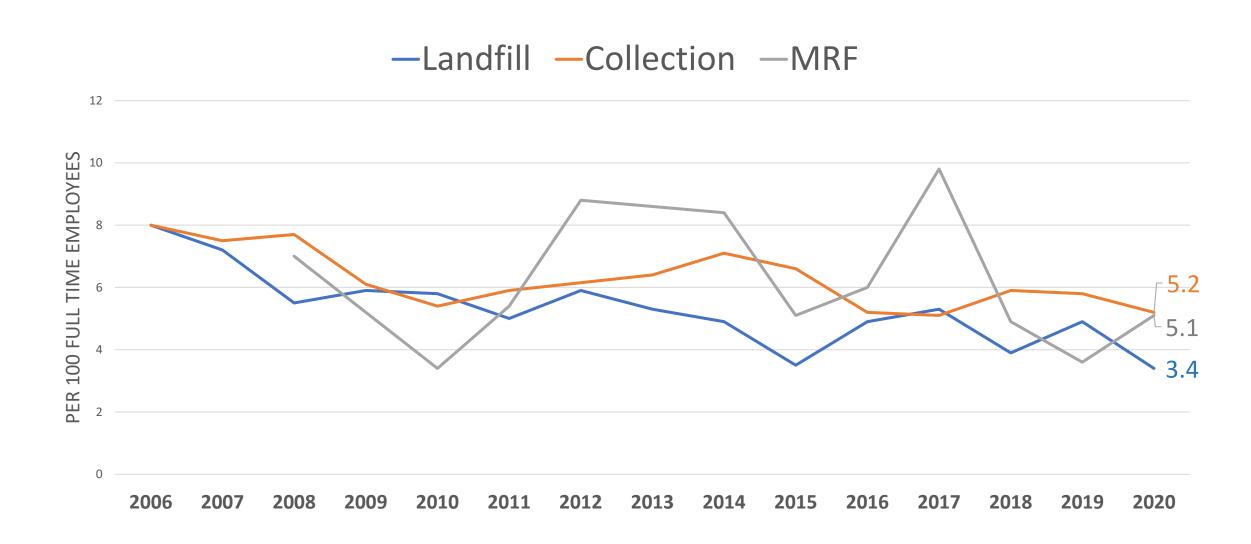


# U.S. Bureau of Labor Statistics

Survey of Occupational Injuries and Illnesses (SOII)

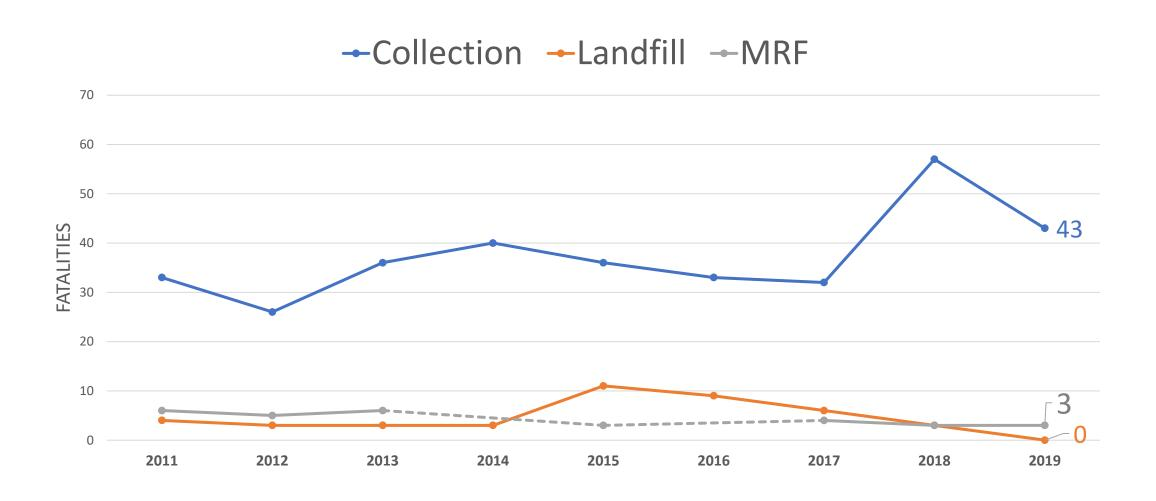
Census of Fatal Occupational Injuries (CFOI)

## **U.S. Injury & Illness Rate 2006 - 2020**





#### **U.S. Fatalities 2006 - 2019**





# Thank You

#### Jesse Maxwell

Advocacy & Safety Senior Manager SWANA

jmaxwell@swana.org